

The Cotteridge Church

*A Meeting Place for
Church and Community*

Facilities
for
Hiring

The Cotteridge Church lies about 6 miles SSW of Birmingham city centre.

For over 21 years our renewed building has served the community in Cotteridge. United ecumenical worship is at the centre, but we are open every day to host a wide variety of different activities, ranging from clog dancing to drama; from training to counselling.

Our rooms are available as follows:

Morning 9.30 a.m. to 12.30 p.m.

Afternoon 1.00 p.m. to 4.00 p.m.

Evening 6.30 p.m. to 9.30 p.m.

Car Parking.

Parking in the area is very limited; however, public transport links are excellent.

By prior arrangement it is possible for the unloading of equipment.

There are no facilities for parking cars at the Church but you may park your car, at owner's risk, on weekdays after 6.00 p.m. on the Cooperative supermarket car park, which lies about 200m away to the northeast on the A441.

If you need a meeting place for 2 - 250 people, we can help. Conditions of hire, and other information can be obtained from our administrator on

0121 433 5518.

<cotteridgechurch@btconnect.com>

How to find us



Public Transport

Rail: Kings Norton Station
Birmingham - Redditch line

Bus: 11, 18, 45, 47, 48, 49, 84, 145, 146

The Cotteridge Church
24 Pershore Road South
Kings Norton
Birmingham
B30 3EJ








Tel 0121 433 5518

Facsimile 0121 459 6909

e-Mail <cotteridgechurch@btconnect.com>

© The Cotteridge Church 2010

Details of our accommodation


Room	Malvern	Cotswold	Clent	Clee	Lickey	Chiltern	Bredon
Size	60' x 46'	24'x16'6"	33'x27'	21'x21'	14'6"x15'6"	21'x14'	35'x29'
Max capacity	250	20	50	20	10	20	30
	Yes	Yes	Yes	Yes	Yes	No	No
	Yes	Yes				Yes	
	Yes	Yes/Wall	Yes			Yes	
Blackout		Yes					
	Yes						
	Yes		Yes				
	6 x 2 + 1 x 1	2 x 2	5 x 1	3 x 2	2x2 + 1x1	2 x 2	3 x 2
Flooring	Carpet	Carpet	Carpet & vinyl	Carpet	Carpet	Carpet	Wood block
	By advance request	By advance request	Also has easy chairs	Easy Chairs	Easy Chairs	By advance request	By advance request
Extra	Stage Units leads into Cotswold	Leads into garden	Dining area				
Availability	Not Sat/Sun	Weekdays & evenings, Sat am	evening & Sat a.m.	weekday evenings	weekday evenings	Weekdays & evenings, Sat am	Weekdays & evenings, Sat am

THE COTTERIDGE CHURCH



You can be sure of a warm welcome here.

Our Garden is a peaceful place in which to relax.



Our Café - the *Sc's* - in the Pennine Way is well equipped to provide hot and cold drinks, and light refreshments.

Our Professional Kitchen can provide delicious lunches.

